

# **Unico ESP Variable Speed Drive**






# **Unique ESP Modeling**

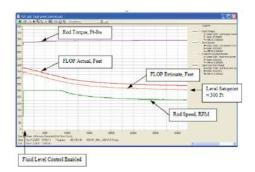
Unico ESP Variable Speed Drive systems have patented algorithms, sensorless fluid flow, level estimation, and well inflow simulation. This unique ESP modeling assists in control and optimization of the well.

With embedded intelligence built into every Unico ESP drive, you will achieve optimal performance and protection for CBM, HPS and deep oil well applications under all conditions.

## **Simple Guided Setup**

Easy access to data and setup parameters



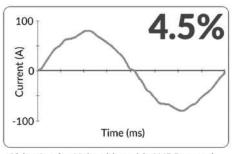


# **Control and Optimization**

Accurate and repeatable results with sensorless fluid level indication and control

# **Reduce Cost and Footprint**

AHD patented harmonic mitigation



60 hp 6-pulse Unico drive with AHD® control and passive harmonic input filter





# Why Unico ESP Drives are the Leaders in Optimization Automation

Patented algorithms in the drive maximize production while protecting the pumping system.

### **Production Optimization**

- Pump Intake Pressure Monitor & Control
- Well Inflow Simulator
- Gas Mitigation

### **Energy Efficiency**

- Current Limit Control
- **Equipment Protection**
- Backspin Sensing
- Sensorless Speed/Torque Control
- Underload/Overload Protection

**Optimum Speed Control** 

Pump Off Control

**Gas Lock Prevention** 

**Differential Pressure Monitor** 

- Pump Torque
- Low Speed Detection
- Motor Thermal Limiter

### **Advanced Features**

- UEDIT®-built in soft PLC capability
- System Modelling
- PMM control
- Sensorless Fluid Flow Estimate
- Multi-Rate Acceleration

- Multi-Rate Acceleration
- Technical Support/Training
- Remote Connectivity
- Mobile Device Connectivity



# **Unico ESP Variable Speed Drive**

# **Maximum Performance**

Unico ESP Variable Speed Drives offer application engineered drives for electric submersible pumps at power levels ranging from 10 to 1200 hp.

Unico ESP VSD's power disturbance ride through, backspin speed sensing, closed-loop speed and torque regulation, closed-loop fluid level control, patented sensor less fluid flow and level estimation, well inflow simulator, and rocking start ensure maximum performance from your ESP application.

# **General Specifications**

- Input Voltage: 380-460vac, 575vac ±10%
- Power Range: 10-1200Hp (7.5kw-900kw)
- Enclosure: NEMA 4 (IP55)
- Operating Temp: -40 to 104°F (-40° to +40°C)
   up to 122°F (+ 50°C) with de-rating
- Listing: UL, CE available



www.unicous.com
in f □ ¥ \* □ unicollc



CORPORATE HEADQUARTERS 3725 Nicholson Rd. P. O. Box 0505 Franksville, WI 53126-0505 (262) 886-5678



All trade designations are supplied without reference to the rights of their respective owners.

Specifications subject to change without notice.

1100.21(018)

5/23

### **COLOMBIA**

Centro Empresarial Metropolitano KM. 3.4, Calle 80-Via Siberia-Cota Modulo 1, Bodega 6

+(57-1)-7469550/7469569 +57-3173650663



### **UNITED KINGDOM**

Unico (UK) Ltd.
Garamonde Drive Wymbush,
Milton Keynes MK8 8LF
+44.1908.260000

### **AUSTRALIA**

(Manufacturing, Engineering, Sales And Service) Unit 3, 553 Boundary Road Darra, Queensland 4076

+61.7.3713.7830

+61(0)439.700.548



**GERMANY** 

Unico Deutschland GmbH Dortmunder Straße 7 D-57234 Wilnsdorf +49.2739.303.0

### **CANADA**

1515 Matheson Blvd, East Unit # B5 Mississauga, Ontario L4W 2P5 Canada (905) 602-4677